
Hanging Ten with Man's Best Friend: The Ultimate Guide to Surfing with Your Dog

Surfing with your dog is an amazing experience that can bring you and your furry friend closer together. It's a great way to get exercise, enjoy the outdoors, and create lasting memories.

But before you hit the waves with your dog, there are a few things you need to know. In this book, we'll cover everything you need to get started, from choosing the right board and leash to training your dog to paddle and catch waves.



The DOG'S Guide to SURFING: Hanging Ten with Man's

Best Friend by A.K. Crump

★ ★ ★ ★ ★ 4.3 out of 5 Language : English File size : 4110 KB Text-to-Speech : Enabled Screen Reader : Supported Enhanced typesetting: Enabled Word Wise : Enabled Print length : 128 pages Lending : Enabled



Chapter 1: Choosing the Right Board and Leash

The first step to surfing with your dog is choosing the right board and leash. The board should be large enough to accommodate both you and your dog, and it should have a stable design that won't tip over easily. The leash

should be long enough to give your dog some freedom to move around, but it shouldn't be so long that it gets tangled up in your feet.

Chapter 2: Training Your Dog to Paddle and Catch Waves

Once you have the right equipment, it's time to start training your dog to surf. The first step is to teach your dog how to paddle. To do this, start by sitting on the board with your dog in front of you. Hold your dog's leash in one hand and start paddling with the other. As your dog gets more comfortable paddling, you can start to gradually increase the speed and distance.


Once your dog has mastered paddling, you can start teaching them how to catch waves. To do this, start by paddling out into the water until you find a wave. Once you have found a wave, turn your board towards the shore and start paddling towards it. As the wave approaches, lift your dog onto the board and start paddling hard. If you time it right, your dog will be able to ride the wave all the way to the shore.

Chapter 3: Safety Tips for Surfing with Your Dog

Surfing with your dog can be a lot of fun, but it's important to remember that safety should always come first. Here are a few safety tips to keep in mind:

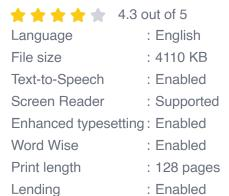
* Always wear a leash when surfing with your dog. * Make sure your dog is comfortable in the water before taking them surfing. * Start surfing in small waves and gradually work your way up to larger waves. * Be aware of your surroundings and other surfers. * If you or your dog falls off the board, stay calm and try to get back on the board as guickly as possible.

Surfing with your dog is an amazing experience that can bring you and your furry friend closer together. By following the tips in this book, you can safely and successfully enjoy surfing with your dog for years to come.




The DOG'S Guide to SURFING: Hanging Ten with Man's

Best Friend by A.K. Crump







Work in Early Modern Italy 1500-1800: A Captivating Exploration of Labor and Economy

: Unraveling the Enigmatic World of Work Embark on an enthralling journey into the intricate world of work in Early Modern Italy, a period spanning from...



Iceland's Most Unusual Museums: A Quirky Guide to the Offbeat and Extraordinary

Iceland is a land of natural wonders, from towering glaciers to geothermal hot springs. But beyond its stunning landscapes, the country also boasts a wealth of unusual museums...